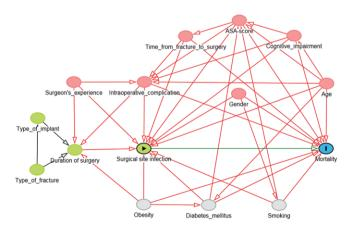
Supplementary data

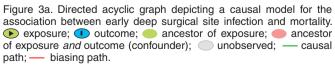
Table 2. Surgical treatment. Values are n (%) unless otherwise specified

| | | Survivors | Deceased | | | | |
|--------------------------------|---------------|------------|----------|-------------|---------|--|--|
| | Entire cohort | | | No SSI | SSI | | |
| Factor | (n = 1,709) | | | (n = 1,664) | | | |
| | (** *,****) | (11 1,100) | () | (11 1,001) | () | | |
| Hours from fracture to surgery | | | | | | | |
| 0–6 | 11 (0.6) | 9 (0.6) | 2 (0.8) | 11 (0.7) | _ | | |
| >6–12 | 115 (6.7) | 105 (7.2) | 10 (4.0) | 113 (6.8) | 2 (4.4) | | |
| >12-24 | 514 (30) | 449 (31) | 65 (26) | 504 (30) | 10 (22) | | |
| >24-48 | 698 (41) | 590 (40) | 108 (43) | 678 (41) | 20 (44) | | |
| >48 | 302 (18) | 248 (17) | 54 (22) | 290 (17) | 12 (27) | | |
| Not reported | 69 (4.Ó) | 58 (4.Ó) | 11 (4.4) | 68 (4.1) | 1 (2.2) | | |
| Type of anesthesia | ` , | ` ′ | ` , | ` ′ | ` , | | |
| Spinal | 1,476 (86) | 1,258 (86) | 218 (87) | 1,435 (86) | 41 (91) | | |
| General | 152 (8.9) | 131 (9.0) | 21 (8.4) | 149 (9.0) | 3 (6.7) | | |
| Other | 59 (3.5) | 51 (3.5) | 8 (3.2) | 58 (3.5) | 1 (2.2) | | |
| Not reported | 22 (1.3) | 19 (1.3) | | 22 (1.3) | | | |
| Type of procedure | ` ' | ` ' | , , | ` ′ | | | |
| | 884 (52) | 753 (52) | 131 (52) | 856 (51) | 28 (62) | | |
| Sliding hip screw | 825 (48) | 706 (48) | 119 (48) | 808 (49) | 17 (38) | | |
| Surgeon's experience | | , , | ` ' | ` ' | ` ' | | |
| ≤ 3 years | 209 (12) | 176 (12) | 33 (13) | 203 (12) | 6 (13) | | |
| > 3 years | 1427 (84) | 1219 (84) | 208 (83) | 1,388 (83) | 39 (87) | | |
| Not reported | 73 (4.3) | 64 (4.4) | 9 (3.6) | 73 (4.4) | _` ´ | | |
| Intraoperative complication | | | | | | | |
| No | 1,524 (89) | 1,305 (89) | 219 (88) | 1,487 (89) | 37 (82) | | |
| Yes | 126 (7.4) | 103 (7.1) | 23 (9.2) | 119 (7.2) | 7 (16) | | |
| Not reported | 59 (3.5) | 51 (3.5) | 8 (3.2) | 58 (3.5) | 1 (2.2) | | |
| Duration of surgery a | , , | , | , , | , , | , , | | |
| median | 64 | 65 | 60 | 64 | 65 | | |
| range | 16–241 | 16–241 | 19–144 | 16–209 | 30–241 | | |

Percentages are column percentages; SSI: early (sliding hip screws) and early and delayed (hemiarthroplasties) deep surgical site infection;

^a Time from incision to skin closure in minutes.





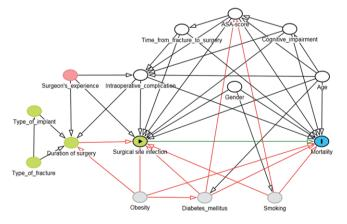


Figure 3b. Directed acyclic graph depicting the adjustment for observed confounding of the association between early deep surgical site infection and mortality. For symbols, see Figure 3a and adjusted variable.

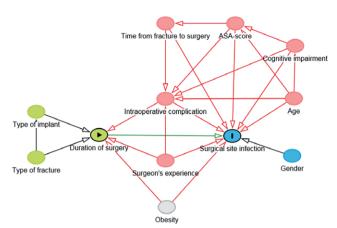


Figure 4a. Directed acyclic graph depicting a causal model for the association between duration of surgery and early and delayed deep surgical site infection. Pexposure; outcome; ancestor of exposure and outcome (confounder); unobserved; causal path; biasing path.

Table 5. Univariable binary logistic regression analysis of risk factors for early and delayed deep surgical site infection

| Factor | Early and delayed Odds ratio (CI) | deep SSI ^a p-value | Missing (%) |
|------------------------------------------------------------|--------------------------------------|----------------------------------|----------------|
| Cognitive impairment uncertain yes | 2.6 (1.2–5.8) 1.6 (0.8–3.4) | 0.05 0.02 0.2 | 2.6 |
| Intraoperative complication Duration of surgery (hours) | 1.9 (1.1–3.5) | 0.04 0.04 | 3.5 - |
| ASA score ≥ 3 | 2.2 (0.98–5.0) | 0.06 | 2.1 |

^a Early (sliding hip screws) and early and delayed (hemiarthroplasties) deep surgical site infection.

ASA: American Society of Anesthesiologists.

Table 6. Multivariable binary logistic regression analysis of the association between duration of surgery and early and delayed deep surgical site infection

| Factor | Early and delayed Odds ratio (CI) | deep SSI ^a p-value |
|-------------------------------------------------------------------------------------------------|-------------------------------------------------|----------------------------------|
| Duration of surgery (hours) Intraoperative complication Surgeon's experience ^b | 1.5 (0.8–2.9) 2.1 (0.9–4.9) 0.9 (0.4–2.2) | 0.2 0.1 0.9 |

^a Early (sliding hip screws) and early and delayed (hemiarthroplasties) deep surgical site infection.

b At least 1 surgeon with more than 3 years of experience in hip fracture surgery; 7.1% missing.